

OUR 3 BUSINESSES



Water

98 million people supplied with drinking water

67 million people connected to wastewater systems

3,548 drinking water production plants managed

2,835
wastewater
treatment plants
managed



Waste

42 million people provided with collection services on behalf of municipalities

50 million metric tons of treated waste

519,046 business clients

675 waste processing facilities operated



Energy

41 million MWh produced

45,097 thermal installations managed

2,357 industrial sites managed

591 heating and cooling networks managed

-

Our 3 businesses



Our worldwide presence

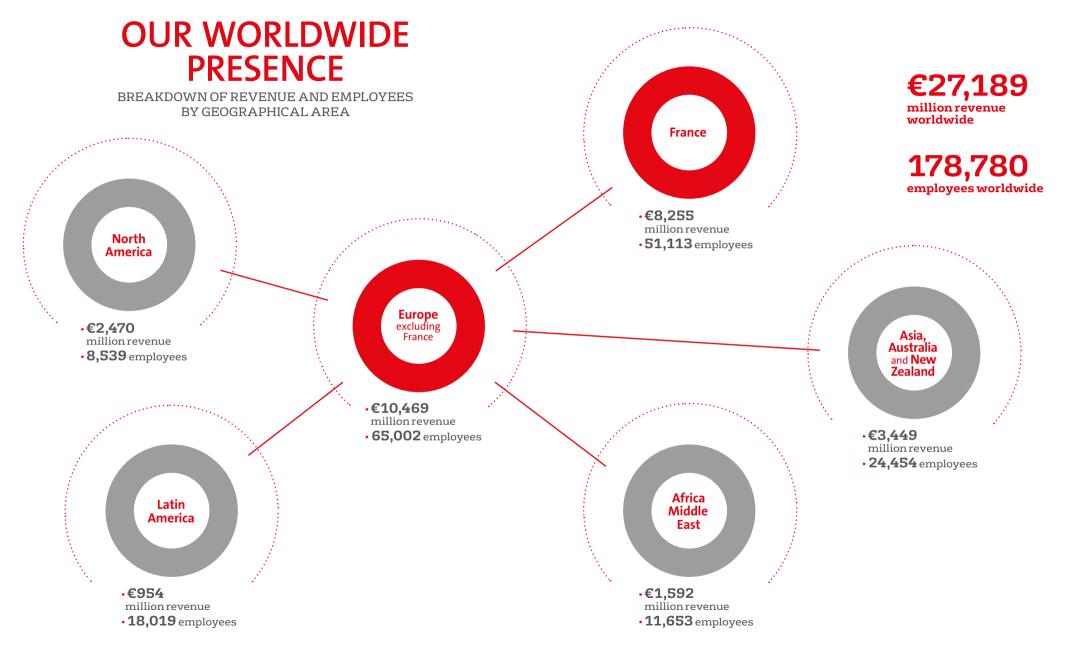


Our businesses



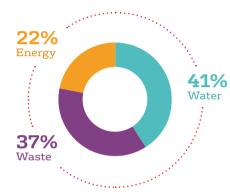
Extra-financial performances

Environmental data page 7 Social data page 10 Societal data page 14



OUR BUSINESSES

Breakdown of revenue by business line



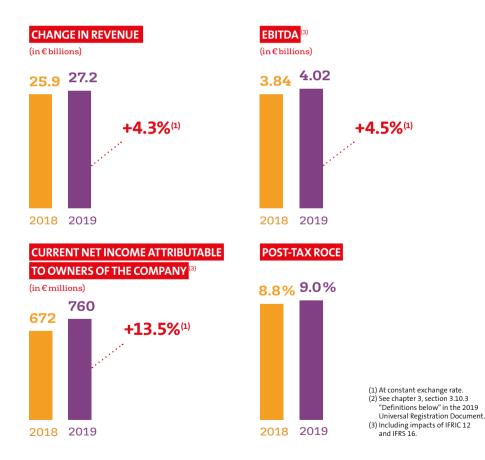
Breakdown of the Group's customers



Breakdown of the workforce by activity



Results, performances and progress(2)



PERFORMANCES

ENVIRONMENTAL DATA



CSR COMMITMENT

Sustainably manage natural resources by encouraging the circular economy

2020 target

generate more
€3.8 billion

in revenue linked to the circular economy



2019 result

€5.2 billion

in revenue linked to the circular economy

DRINKING WATER MANAGEMENT

75.4%

Efficiency of drinking water distribution networks serving over 50,000 people (pro forma 2016-2018)

6 million

smart meters deployed 80%

of consumers benefit from a progressive water rate

CIRCULAR ECONOMY: RECYCLING AND RECOVERY

Volume of water reused from collected and treated wastewater

(in million m^3) – (water and waste activities)



70.6%

 $of treated \, was terecovered \\ as \, matter \, or \, energy$

169,530 metric tons

of materials recovered from dismantling operations

63%

of combustion residues recovered (incineration and energy business) **69%**

 $of\,sewage\,sludge\,recovered$

1,580 kt

of alternative fuels produced from treated waste

CSR COMMITMENT

Contribute to combating climate change

2020 target

Achieve

100 million metric tons

of CO₂ eq. of reduced emissions and

50 million metric tons

of CO₂ eq. of avoided emissions, over the 2015-2020 period.



2019 result

Reduced emissions:

78.2 million metric tons

of CO₂ eq. of reduced emissions since 2015



60.7% Methane emissions avoided by landfill centers

19% Use of alternative and renewable energy

10% Cogeneration

7% Other (energy self-consumed by facilities, biogas production, integrated energy management)

3% Heat and power efficiency

Avoided emissions:

33.2 million metric tons

of CO₂ eq. of avoided emissions since 2015



55% Energy recovery from waste and sludge

45% Materials recovery from waste

2020 target

Capture over

60%

of methane from managed landfills



2019 result

60.7%

of methane captured

ENERGY PERFORMANCE

18.6 million MWh

of renewable and alternative energy produced, equivalent to 36% of the Group's total energy production

87%

Energy efficiency of heating networks delivering more than 100 GWh/year

758 kWh/t

Energy production from municipal waste incinerators

6,416 GWh

of primary energy saved thanks to cogeneration (heat production and distribution installations producing over 100 GWh/year)

349 Wh/m³

Electricity used to treat wastewater in treatment plants with a greater than 100,000 population equivalent capacity



CSR COMMITMENT

Conserve and restore biodiversity

2020 target

Carry out a diagnosis and deploy an action plan in

100%

of sites with significant biodiversity issues



2019 result

Diagnosis and action plan in

71%

of the sites identified

83 sites

have a partnership with a local nature conservation association

230 sites

have introduced ecological management



CSR COMMITMENT

Steering environmental performance

2020 target

Deploy our internal environmental management system in

100%

of our operational activities



2019 result

90%

of the Group's operational revenue covered

68%

of revenue is covered by ISO 14001 certification for environmental management

Key data Veolia 2019

SOCIAL DATA

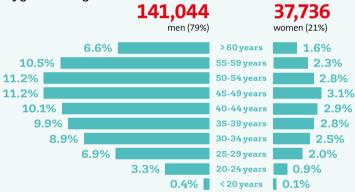
BREAKDOWN OF THE WORKFORCE

By socio-professional category



93% of employees have a permanent contract

By gender and age



44 years Average age of the workforce

21% of employees are over the age of 55

14% of employees are under the age of 30

WOMEN IN THE GROUP WORKFORCE AND IMPROVEMENT

By socio-professional category

21% women in 2019



45% of women on the Board of Directors



CSR COMMITMENT

Guarantee a safe and healthy work environment

2020 target

Achieve an injury frequency rate of less than or equal to

6.5



2019 result

Frequency rate of workplace injury:

as against 8.47 in 2018 (7.43 excluding the Sala Group incorporated in 2019)

CHANGE IN WORKPLACE INJURY FREQUENCY AND SEVERITY RATES

0.45

Severity rate of workplace injury (0.47 in 2018)

Almost 60%

of employees benefited from at least one health and safety training session (59% in 2018)

Frequency rate: number of lost time workplace injury per million hours worked.

Severity rate: number of days lost as a result of workplace injury per thousand hours worked.



CSR COMMITMENT

Encourage each employee's professional development and commitment

2020 target

Deliver training to over

75%

of employees annually



2019 result

80%

of employees attended at least one training in the year

18 hours

of training on average per employee per year

2020 target

Maintain the manager commitment rate at over

80%



2019 result

The "Voice of resourcers" commitment survey rolled out in 2019

92%

Manager commitment rate

In 2019, extension of the interview sample to **80,000 employees** for this survey

Overall commitment rate of 84%



CSR COMMITMENT

Guarantee that diversity and fundamental human and social rights are respected within the company

2020 target

Ensure over

95%

of employees have access to a social dialogue mechanism

<u>2019 result</u>

Social dialog body coverage rate:

88%

over 1,200 agreements signed in 2019

BREAKDOWN OF AGREEMENTS SIGNED BY TOPIC

32.9%

Remuneration and social benefits

27.3%

Organization and working time 12.6%

Health, safety and working conditions

14%

14% Social dialogue 7.5%

Other agreements

5.7%

Skills development

ABSENTEEISM RATE (EXCLUDING MATERNITY AND PATERNITY LEAVE)



SOCIETAL DATA



CSR COMMITMENT

Build new models for relations and value creation with our stakeholders

2020 target

Have established a major partnership based on creating shared value in every business zone and growth segment



2019 result

11/11

11/11 business zones and 6/7 growth segments covered



CSR COMMITMENT

Contribute to local development and attractiveness

2020 target

Maintain expenditure reinvested in the regions above

80%



2019 result

Spending reinvested in the regions:

86.3%

(average calculated over the main geographic zones representing 74.3% of Group revenue)

922.122

supported jobs in 2018 in France (direct, indirect and induced jobs)

€10.4 million

is spent on purchases in the sheltered and supported employment sector in France

71%

of Veolia's active contract portfolio includes a sustainable development clause

61%

of strategic suppliers since 2016



CSR COMMITMENT

Supply and maintain services crucial to health and human development

2020 target

Contribute to the United Nations Sustainable Development Goals in the same way as we contributed to the Millennium Development Goals



2019 result

10.7 million

people given access to drinking water and

4.5 million

to sanitation in countries with an access deficit since 2000

39

new projects supported by the Veolia Foundation in 2019 spending €2.170 million 99.8%

Bacteriological compliance rate and

99.7%

physicochemical compliance rate

Veolia Communications Department – April 2020.

Photo credits: Veolia media library – Christophe Majani d'Inguimbert.

Translation: Agency Walker Services (AWS).

Creation and production: HAVAS PARIS.

Printer: Stipa.



In order to protect the environment, this document has been produced by an Imprim'Vert® printer on Symbol Matt Plus paper; this product is made from materials from well-managed FSC® certified forests and other controlled sources.



Resourcing the world

Veolia

30, rue Madeleine-Vionnet – 93300 Aubervilliers – France
Tel.: +33 (0)1 85 57 70 00

www.veolia.com